CMSC 330: Organization of Programming Languages

Closures (Implementing Higher Order Functions)

Returning Functions as Results

In OCaml you can pass functions as arguments to map, fold, etc. and you can return functions as results

```
# let pick fn n =
    let plus3 x = x + 3 in
    let plus4 x = x + 4 in
    if n > 0 then plus3 else plus4
val pick fn : int -> (int->int) = <fun>
 # let q = pick fn 2;;
 val q : int -> int = <fun>
 # q 4;; (* evaluates to 7 *)
```

CMSC330 Summer 2025

Multi-argument Functions

Consider a rewriting of the prior code (above)

```
let pick_fn n =

if n > 0 then (fun x->x+3) else (fun x->x+4)
```

Here's another version

```
let pick_fn n =
  (fun x -> if n > 0 then x+3 else x+4)
```

Currying

- We just saw a way for a function to take multiple arguments!
 - I.e., no separate concept of multi-argument functions can encode one as a function that takes a single argument and returns a function that takes the rest
- This encoding is called currying the function
 - Named after the logician Haskell B. Curry.
 - three <u>programming languages</u> are named after him: <u>Haskell</u>, <u>Brook</u>, and <u>Curry</u>

Curried Functions In OCaml

OCaml syntax defaults to currying. E.g.,

```
let add x y = x + y
```

is identical to all of the following:

```
let add = (fun x \rightarrow (fun y \rightarrow x + y))
let add = (fun x y \rightarrow x + y)
let add x = (fun y \rightarrow x+y)
```

- add has type int -> (int -> int)
- add 3 has type int -> int
 add 3 is a function that adds 3 to its argument
- (add 3) 4 = 7

Syntax Conventions for Currying

- Because currying is so common, OCaml uses the following conventions:
 - -> associates from the right
 - > Thus int -> int -> int is the same as
 - > int -> (int -> int)
 - function application associates from the left
 - > Thus add 3 4 is the same as
 - > (add 3) 4

Quiz 1: Which f definition is equivalent?

```
let f a b = a / b;
```

```
A. let f b = fun a -> a / b;;
B. let f = fun a -> (fun b -> a / b);;
C. let f = fun a | b -> a / b;;
D. let f (a, b) = a / b;;
```

Quiz 1: Which f definition is equivalent?

let f a b = a / b;;

D. let f (a, b) = a / b;;

```
A. let f b = fun a -> a / b;;
B. let f = fun a -> (fun b -> a / b);;
C. let f = fun a | b -> a / b;;
```

Quiz 2: What is enabled by currying?

- A. Passing functions as arguments
- B. Passing only a portion of the expected arguments
- C. Naming arguments
- D. Recursive functions

CMSC330 Summer 2025

Quiz 2: What is enabled by currying?

- A. Passing functions as arguments
- B. Passing only a portion of the expected arguments
- C. Naming arguments
- D. Recursive functions

Multiple Arguments, Partial Application

 Another way for passing multiple arguments is using tuples

```
• let f (a,b) = a / b (* int*int -> int *)
• let f a b = a / b (* int-> int-> int *)
```

- Is there a benefit to using currying instead?
 - Supports partial application useful when you want to provide some arguments now, the rest later

Closure

OCaml Example

```
let foo x =
  let bar = fun y \rightarrow x + y in
bar
;;
     foo 10 = ?
     (fun y -> x + y) 10?
     Where is x?
```

CMSC330 Summer 2025

Another Example

```
let x = 1 in
  let f = fun y -> x in
  let x = 2 in
f 0
```

What does this expression should evaluate to?

A. 1

B. 2

Another Example

```
let x = 1 in
  let f = fun y -> x in
  let x = 2 in
f 0
```

What does this expression should evaluate to?

A. 1

B. 2

Scope

Dynamic scope

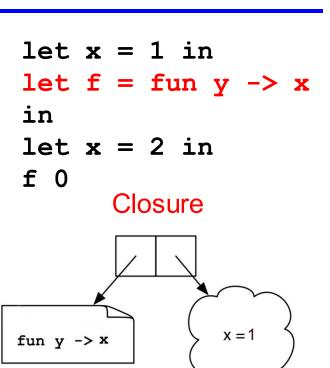
 The body of a function is evaluated in the current dynamic environment at the time the function is called, not the old dynamic environment that existed at the time the function was defined.

Lexical scope

 The body of a function is evaluated in the old dynamic environment that existed at the time the function was defined, not the current environment when the function is called.

Closure

```
let foo x =
    let bar y = x + y
  in
  bar ;;
foo 3 Closure
  fun y ->
                  x = 3
   x + y
 Function
              Environment
```



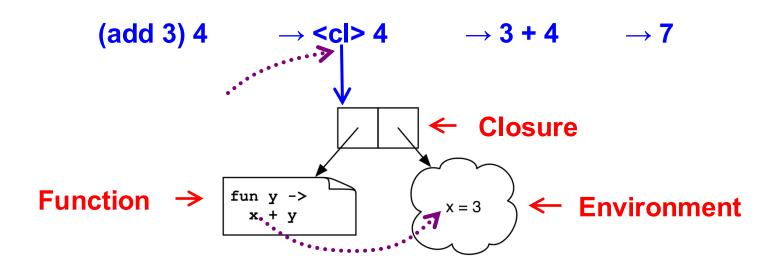
Closures Implement Static Scoping

- An environment is a mapping from variable names to values
 - Just like a stack frame
- A closure is a pair (f, e) consisting of function code f and an environment e

When you invoke a closure, f is evaluated using e to look up variable bindings

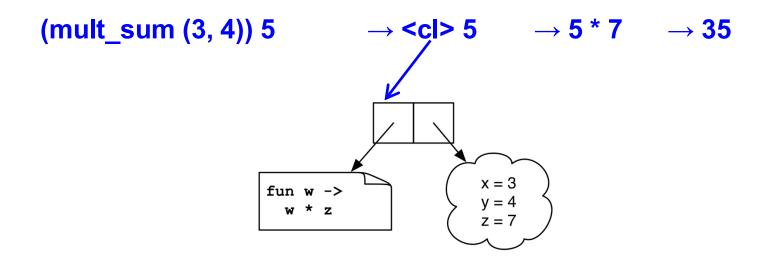
Example – Closure 1

let add
$$x = (fun y \rightarrow x + y)$$



Example – Closure 2

```
let mult_sum (x, y) =
  let z = x + y in
  fun w -> w * z
```



Quiz 3: What is x?

```
let a = 0;;
let b = 10;;
let f () = a + b;;
let b = 5;;
let x = f ();;
```

- A. 15
- B. 1
- C. 10
- D. Error variable name conflicts

Quiz 3: What is x?

```
let a = 0;;
let b = 10;;
let f () = a + b;;
let b = 5;;
let x = f ();;
```

- A. 15
- B. 1
- C. 10
- D. Error variable name conflicts

Quiz 4: What is z?

```
let f x = fun y -> x - y in
  let g = f 2 in
  let x = 3 in
  let z = g 4 in
z;;
```

- A. -2
- B. 7
- C.-1
- D. Type Error insufficient arguments

Quiz 4: What is z?

```
let f x = fun y -> x - y in
let g = f 2 in
let x = 3 in
let z = g 4 in
z;;
```

- A. -2
- B. 7
- C. -1
- D. Type Error insufficient arguments

Quiz 5: What does this evaluate to?

```
let f x = x+1 in
  let g = f in
  g (fun i -> i+1) 10
```

- A. Type Error
- B. 1
- C. 2
- D. 3

Quiz 5: What does this evaluate to?

```
let f x = x+1 in
let g = f in
(g (fun i -> i+1)) 10
```

- **A. Type Error** Too many arguments passed to g (application is *left associative*)
- B. 1
- C. 2
- D. 3

Higher-Order Functions in C

 C supports function pointers, but does not support closures

```
typedef int (*int func)(int);
void app(int func f, int *a, int n) {
  for (int i = 0; i < n; i++)
    a[i] = f(a[i]);
int add one(int x) { return x + 1; }
int main() {
  int a[] = \{5, 6, 7\};
  app(add one, a, 3);
```

Java Example

```
public class Test{
  public void doSomething(){
    int a = 10; //must be final
    Runnable runnable = new Runnable() {
                                                           Needed later,
      public void run(){
                                                           makes copy of a
         int b = a + 1;
         System.out.println(b);
    };
    (new Thread(runnable)).start(); //runs later
        //a = 100; //not allowed
  public static void main(String[] args) {
    Test t = new Test();
    t.doSomething();
}// a=10 is removed from the stack here
```

Java 8 Supports Lambda Expressions

Ocaml's

fun
$$(a, b) \rightarrow a + b$$

Is like the following in Java 8

$$(a, b) -> a + b$$

Java 8 supports closures, and variations on this syntax