Emergent Patterns of Teaching/Learning in Electronic Classrooms

Ben Shneiderman
 Ellen Yu Borkowski
 Maryam Alavi
 Kent Norman

Novel patterns of teaching/learning have emerged from faculty and students who use our three teaching/learning theaters at the University of Maryland, College Park. These fullyequipped electronic classrooms have been used by 74 faculty in 264 semester-long courses since the fall of 1991 with largely enthusiastic reception by both faculty and students. The designers of the teaching/learning theaters sought to provide a technologically rich environment and a support staff so that faculty could concentrate on changing the traditional lecture from its unidirectional information flow to a more collaborative activity. As faculty have evolved their personal styles in using the electronic classrooms, novel patterns of teaching/learning have emerged. In addition to enhanced lectures, we identified three common patterns: (a) active individual learning, (b) small-group collaborative learning, and (c) entire-class collaborative learning.

□ Many questions concerning the use of instructional technology may be resolved as researchers and instructors begin to provide feedback from innovative pedagogical explorations. Proponents of computers in every classroom do sometimes blindly promote technology without adequate vision. Similarly, opponents of technology sometimes raise unrealistic fears of alienated students, displaced faculty, and corporate sell-outs (Noble, 1998). While instructional technology professionals may have more realistic understandings, inflated expectations and unrealistic fears are still widespread.

The turbulence is likely to subside as all stakeholders become engaged in the process of choosing appropriate technologies, designing effective courses and curricula, training teachers, and setting new goals. We can only hope that wishful thinking and fear-provoking rhetoric will give way to clearer goals with well-conceived field trials accompanied by thoughtful evaluations.

We believe the confusion is brought on by the large number of provocative new technologies and appealing philosophies that are being promoted (Hofstetter, 1995; Jonassen, Campbell, & Davidson, 1994; Laurillard, 1993; National Academy of Sciences/National Research Council [NAS/NRC], 1996; President's Committee of Advisors on Science and Technology, Panel on Educational Technology [PCAST], 1997). Some of the technologies are (Shneiderman, 1998b):

- E-mail for individual discussions among students and instructors and e-mail reflectors for entire classes
- Bulletin boards, newsgroups, and listservs

for archived asynchronous discussions, often with threaded topics

- Chat rooms, multi-user domains (MUDs), and MUDs object oriented (MOOs) for realtime interactions
- Web sites with digital libraries, learning resources, and interactive course materials
- CD-ROMs or Web sites with simulation games and dynamic models
- Specialized educational or general purpose software for home, lab, and classroom use
- Video/audio conferencing for synchronous remote access
- Electronic classrooms for lectures and faceto-face collaborations

The plethora of technologies is matched by the diversity of pedagogical philosophies, including:

- Distance education, or telelearning, by which students reduce their need to travel and can participate synchronously or asynchronously with other students and professors (Alavi, Wheeler, & Valacich, 1995; Harasim, Hiltz, Teles, & Turoff, 1995; Hiltz; 1994; Neal, 1997)
- Active learning and inquiry-based education, in which students investigate issues or solve problems with varying levels of human and computer guidance (NAS/NRC, 1996; Norman, 1997)
- Collaborative and cooperative learning, in which short- or long-term teamwork supports the social construction of knowledge (Davidson & Worsham, 1992; Edelson, Pea, & Gomez, 1996; Sebrechts, Silverman, Boehm-Davis, & Norman, 1995; Shneiderman, 1993b; Slavin, 1990)
- Service learning, in which students work on projects on campus or in their communities (Jacoby & Associates, 1996)
- Individualized, or self-paced instruction, in which students work on their own using computer software that guides their progress and gives feedback. The old terms such as computer-assisted instruction and intelligent tutoring systems have given way to interactive learning environments based on learner-centered design (Soloway et al., 1996).

Motivations for change are equally complex, including the need to keep up with livelier media such as television and to ensure that students are sufficiently proficient with computers to be employable. These motivators are broad, but when administrators sit down to plan, they split into two camps: (a) those who argue for improved educational quality and (b) those who see an opportunity for lower costs and larger markets (Gilbert, 1996). Advocates of quality often emphasize active learning and collaborative methods to promote greater student engagement with higher retention rates. Administrators who worry more about budgets are often attracted to self-paced instruction and distance learning, but unfortunately these are often euphemisms for computerized education and higher student-to-faculty ratios.

It is remarkable that many decision makers are lured into the fantasy that teachers can be replaced by technology. Books, television, and videotapes have not replaced faculty, but the seduction of intelligent tutoring systems has lured some commentators to believe that this technology is different. While the technology can be wonderfully empowering for teachers and students, the relationship between human beings is still the heart of the educational process. The central premise is that "knowledgeable teachers provide challenge, guidance, and evaluation. They build a motivating and supportive environment while attending to the diverse needs of each student. The successful teacher conveys enthusiasm for and competence in the subject and the process of instruction, earning trust by presenting the right level of challenges for each individual and team" (Shneiderman, 1998a).

The best teachers create relationships in which students eagerly seek challenges and accept responsibility for their own education. Some learn what they need by reading books, but a key function of a university or school setting is to encourage the tie between teachers and students. Teachers can employ technology to support the relationship directly by e-mail and indirectly by providing students with access to remarkable resources (e.g., digital libraries or simulation models) and tools (e.g., word processor or music composition packages). Technology can support and strengthen relationships, but never create or replace them. In addition to the controversy about the role of technology, another troubling aspect is the allor-none attitude of many discussants and administrators. They seem to promote a single approach and seek a single answer. Imagine if in 1910 you had to choose among trains, cars, or planes as the single mode of transportation for the future. Cars were riskier than trains because no system of highways was in place and airplanes were just too fragile to carry large numbers of people. Similarly, no one pedagogical formula will dominate. It is likely that instructors and administrators will mix and match technologies and philosophies as each is refined over time.

E-mail is likely to be the personal car of the future. Most people will have it and use it daily. Listservs and Web sites might be the trains, with large numbers of regular commuters. Electronic classrooms might be airplanes for special occasions, because of their higher cost and complexity.

These metaphors are playfully suggestive, but they help sort out some of the possibilities. E-mail is certain to have a profound influence on education, commerce, and many aspects of daily life in the coming century. Listservs and Web sites seem likely to be widely used in creative ways. Electronic classrooms are more of a mystery (Bruce, Peyton, & Batson, 1993). Proponents believe that in the future every classroom desk will have a computer or at least a plug for the student's personal laptop. They envision classes in which students use the computers for much of the time in class to cooperate, send messages, or browse Web sites. Electronic classroom builders may create showcase environments that impress visitors or donors, but their pedagogical vision is often lacking and implementation flawed. Skeptics are troubled by the high costs and are likely to prefer traditional lecturing with student questions or group discussions. Given these concerns, it seems beneficial to conduct evaluations of electronic classrooms and the way that they are used by teachers and students.

ELECTRONIC CLASSROOM GOALS

The University of Maryland, College Park, has made a long-term commitment to develop electronic classrooms to explore how they can influence teaching and learning in a range of disciplines. Our major goal has been to provide faculty with an environment in which technology and a support staff can be used to enhance and transform teaching, from its traditional unidirectional information flow to a more collaborative teaching/learning process. Our focus is not on the technology but rather on its use as a tool for promoting effective learning (Shneiderman, Alavi, Norman, & Borkowski, 1995).

These collaborative goals were only vaguely incorporated into our early expectations of electronic classrooms, but experience has gradually refocused our vision. As in many research projects, new opportunities and ideas emerged as we learned what worked and what did not. Our goals were ambitious in that we were seeking to change a large community of faculty in diverse disciplines. To this end we prepared announcements and brochures, sent e-mail notices, held seminars, and organized day-long Teaching with Technology conferences, to tell the story to our colleagues on campus and off. To date, 74 faculty have taught in these collaborative electronic classrooms, and most of them have rethought their philosophies of education. Some have gained new insights that inform their teaching even when in traditional classrooms, while a few passionately refuse to teach in traditional classrooms.

Not surprisingly, most faculty have evolved personal styles in using the classrooms. While these styles reflect individual subject matters and personalities, they have in common a shift to a more collaborative approach. New patterns of teaching/learning have also emerged from the way these faculty have used the classrooms. Faculty have become guides and coaches, while students have taken a more active role in the classroom.

In addition to enhanced lectures, we identified three common teaching/learning patterns: active individual learning, small-group collaborative learning, and entire-class collaborative learning. Some faculty emphasized *active individual learning and reporting* through individual students' use of software tools to write, draw, simulate, search, and so forth, and then share their products by displaying them on the large screens in the rooms. Some faculty encouraged *small-group collaborative learning* by organizing small teams (usually 2–5 students), while others emphasized *entire-class collaborative learning* by creating whole-class experiences based on brainstorming and groupwork. After overcoming initial problems with the technology and taking at least a semester to develop their personal styles, faculty report tackling more ambitious projects, giving their students more authentic experiences, and creating a higher level of engagement (Alavi, et al., 1995; Norman, 1994a, 1994b; Shneiderman, 1993a).

Many of the lessons learned are in harmony with the research on computing in education in elementary and secondary schools. Becker's 1994 analysis of K–12 teachers found that exemplary computer-using teachers were located in a context of "collegiality among users, school support for use of computers in consequential activities, resources allocated to staff development and computer coordination." He also found, as we did, that major positive curriculum changes accompanied the shift to computer use.

ELECTRONIC CLASSROOM INFRASTRUCTURE

The AT&T Teaching/Learning Theater, the first of our electronic classrooms, opened in the fall semester of 1991. It was made possible by a grant from AT&T to investigate how technology could improve the teaching process. The IBM-TQ (Total Quality) Teaching/Learning Theater opened in the fall semester of 1993. This room was made possible by a grant from IBM as part of a Total Quality Management (TQM) in education project. The third classroom, the AITS (Academic Information Technology Services) Teaching/Learning Theater, was built in 1996 with existing building funds for the new building in which this classroom is located. Two more electronic classrooms are being built as part of a major construction project.

The electronic classrooms are supervised and supported by the Teaching Technologies group of the University's Academic Information Technology Services. The mission of the Teaching Technologies group is to seek out new ways to use technology to improve the quality of education across the University campus (see also http://www.inform.umd.edu/TeachTech/). Academic units that have used the teaching/learning theaters include American Studies, Anthropology, Art History, Business and Management, Chinese, Civil Engineering, Computer Science, Education, Electrical Engineering, English, Government and Politics, History, Housing and Design, Library and Information Services, Mathematics, Mechanical Engineering, and Psychology.

Specifications

The AT&T Teaching/Learning Theater has four tiered rows of five custom-designed desks, each equipped with a computer (see Figure 1). Each desk can comfortably seat two students for a total capacity of 40 students. The desks are cantilevered so that there are no supports to restrict chair movement; the front row of desks is wheelchair accessible. The computer monitors are recessed into the desk tops to permit clear sight lines with the instructor and other students. Five-caster swivel chairs promote interaction among students. The instructor's console is designed to encourage experimentation with the layout of equipment and controls. A similar arrangement was used in the IBM-TQ Teaching/Learning Theater, which used a tiered double U-shape instead of rows (see Figure 2) (Allen, et al., 1996). Feedback from faculty indicated a preference for the double U-shaped configuration, therefore, the AITS Teaching/ Learning Theater is in the same configuration as the IBM-TQ Teaching/Learning Theater.

The original student computers in the AT&T Teaching/Learning Theater were 386-based AT&T 6386 WGS; these computers were upgraded in 1995 to Pentium-based AT&T Globalyst 620s with 16 MB of RAM, 570 MB hard disks and 17" monitors (1024×768 pixels). The instructor has two similarly configured computers at the front of the room. The original student computers in the IBM-TQ Teaching/Learning Theater were 486-based IBM Ultimedia computers with 16 MB RAM, 200 MB hard disks, and 14" color monitors; these computers were upgraded in 1997 to IBM Pentium-

Figure 1a 🗌 Layout of AT&T Teaching/Learning Theater: 20 student workstations with two students per workstation. The instructor's workstation includes video switcher, audiovisual control, visualizer, and lighting.

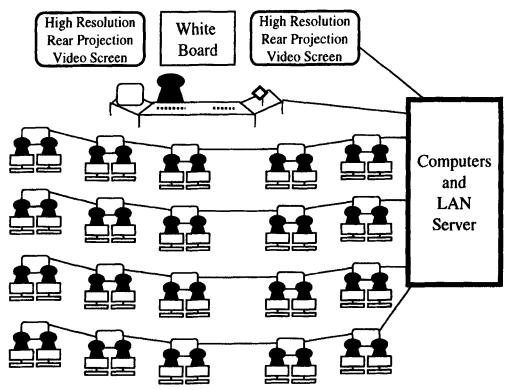



Figure 1b 🗌 Functioning AT&T Teaching/Learning Theater.



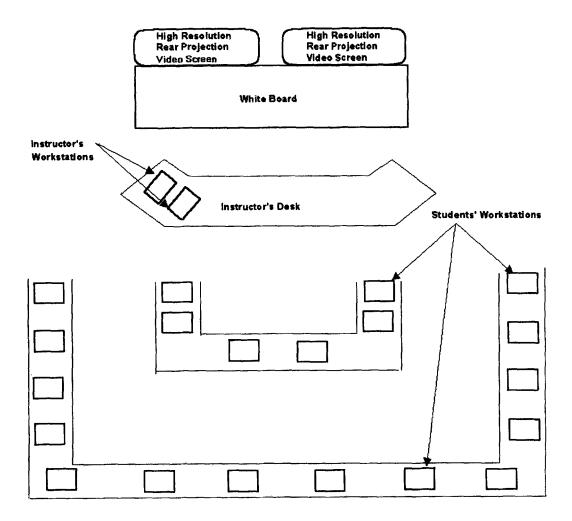


Figure 2 🗌 Layout of the IBM-TQ Teaching/Learning Theater

based 32 MB RAM computers. The instructor also has two similarly configured computers at the front of the room. The AITS Teaching/Learning Theater has Pentium-based Gateway 2000 computers with 32 MB of RAM, 2 gigabyte (GB) hard disks, and 17" color monitors. The computers in each electronic classroom use Microsoft Windows operating system, are networked on a local Novell network, and are connected to the campus optical-fiber network.

Each desk in our electronic classrooms contains a monitor, keyboard, and mouse. The CPUs in the AT&T and IBM-TQ Teaching/Learning Theaters are housed in a separate room—an arrangement that reduces the noise level in the classroom, allows for better control

of temperature for people and computers, improves security, and reduces equipment in the classroom. This setup also allows quicker and easier access for repair: a CPU can be replaced quickly, even while a class is in session. The monitor, keyboard, and mouse are run over long cables (up to 45') strung under the floors and up through the desks. This setup does not allow students to have access to the floppy drives of the computers. Our network environment addresses this issue: each student who is enrolled in a class held in an electronic classroom is given an account and some storage space. These accounts can be accessed from any of the 30 open labs on campus. Printing support is not available in the electronic classrooms, but that capability is also available in the open labs. A single printer in the support room is available for faculty use.

Audio/Visual Support

A touch-panel control box for the audio/visual equipment and lights controls the equipment itself (e.g., starting/stopping the VCR) as well as what is displayed on the projectors. Available audio/visual equipment in each Teaching/Learning Theater includes:

2 high-resolution rear screen projectors U-Matic (3/4") videotape player broadcast television antenna 35mm slide projector (video image) compact disc (CD) player stereo speaker system S-VHS video tape player laser disc player connection to the campus video cable visual presenter audiotape player closed-captioning decoders

A video recording system with three cameras, three ceiling-mounted microphones, and a wireless microphone allows instructors to videotape their classes and allows the teaching technician to monitor the classroom from outside the room. This system is linked to the University's campus cable system, allowing down-linked satellite programs to be viewed as well as allowing two rooms to be linked visually.

A critical control box, called the LINK box (Applied Computer Systems, Inc., of Johnstown, Ohio), allows for shared viewing of computer monitors by providing the following capabilities:

- The instructor's screen can be broadcast to any or all of the student monitors.
- Any screen on a student workstation can be displayed on the instructor's monitor and broadcast to all the students' monitors.
- The keyboard and mouse on any student workstation can be "taken over" by the instructor's workstation. Effectively, the instructor can take control of any workstation in the room.

- Any monitor's display can be shown on the rear projection screens.
- All student screens can be "blanked" by the instructor.

Courseware

When the AT&T Teaching/Learning Theater opened in 1991, little collaborative software for educational support was available. An on-line collaborative software product, a commercial group decision support system called VisionQuest (Intellect Corporation of Dallas, Texas) was adopted to enable faculty to devise innovative ways of using the software's tools in support of collaborative classroom exercises. Later, another collaborative software product called GroupSystems (Ventana Corporation of Tuscon, Arizona) was installed.

Over the years, the Teaching Technologies staff have developed "lectureware" tools as faculty helped the staff to discover what worked and did not work in the classrooms. These lectureware tools include the One Minute Paper, Feedback Meter, MultiChat, Class Directory, and Caprina. This software is also usable from the open labs on campus.

One Minute Paper enables the instructor to receive anonymous contributions from the students. In response to a question, students can write a paragraph that they submit to the instructor who can display them to the class. In an International Business course, students learning commercial Spanish had to compose a definition of marketing using the recently taught vocabulary. The instructor could review the 20 submissions and show good and bad examples, anonymously.

Feedback Meter enables students to click on buttons to indicate whether they are following the lecture or are confused. Instructors get a summary of the number of students in each category. This has proven to be more valuable at appropriate stopping points rather than continuously during the class.

MultiChat allows students to "chat" with each other, anonymously or identified in small groups. An art history teacher integrates verbal and textual chat discussions of images that students find on Web sites. *Class Directory* combines each student's picture, name, and a personal biographic sketch into a format searchable by picture or by name.

Caprina makes 15,000 high-quality color images easily accessible through a multislide program or a quiz slide program. Students can individually explore these images and then present them to the whole class as a slide show.

Two faculty members have developed their own courseware. HyperCourseware (Norman, 1994a, 1994b) is a system of interlocking modules that serves as a complete electronic infrastructure for classroom learning by providing templates for lectures, exams, grading, and interactive exercises (see http://www.hyper courseware.com). The TQ Classroom Software (Alavi & Yoo, 1995) consists of a number of integrated and easy-to-use student and faculty tools, including electronic information display and note taking, an electronic seating chart, and a set of classroom evaluation and feedback tools.

Proposal Process for Classroom Allocations

To take advantage of the special capabilities of the rooms, all three electronic classrooms are scheduled through a proposal process rather than by the registrar. Courses that are scheduled into the electronic classrooms for the full semester must go through a proposal process that ensures they are used as designed-that is, to take full advantage of an interactive, collaborative, multimedia environment to support teaching and learning. The Teaching/Learning Theaters Steering Committee reviews the proposals to ensure the goals of the classrooms are being addressed. Composed of a dozen faculty from the various colleges and administrative units on campus, the steering committee is chaired by the head of the campus Center for Teaching Excellence.

A call for proposals to use the electronic classrooms is distributed to the entire campus at least one semester in advance (usually a year in advance). Acceptance is based on how the faculty plan to use the facilities available in the room to foster a collaborative learning environment. Faculty with proposals that show promise, but are weak in some area, are contacted for further discussion and refinement. Where possible, a faculty mentor is assigned to work with the proposer and the Coordinator of Instructional Technology & Support provides additional support and training. The coordinator also resolves scheduling conflicts, supports short-term usage, and prepares demonstrations for the steady stream of visitors. Once the courses are selected by the Teaching/Learning Theaters Steering Committee, the faculty are contacted to arrange for training and/or software development.

Support Structure

Clearly one of the keys to the success of the teaching/learning theaters has been the support provided to the faculty and their teaching assistants (TAs) who use the rooms. Support has been an integral part of the electronic classrooms since the beginning: the guiding principle has always been that faculty should be able to come to a high-tech environment and focus on teaching the material for the day, not on fixing a "locked" computer (Yu & Gilbert, 1992).

Instructional support is provided before and during the semester through a general orientation for all faculty who are selected to teach in the electronic classrooms and several individual orientation sessions. The Coordinator of Instructional Technology & Support provides as many individual orientation sessions as needed. Technical support is provided in every class throughout the semester. A student technician, assigned to each class, provides day-to-day support and is always present during the class. In addition, weekly "faculty prep" sessions are scheduled to provide time for faculty and their TAs to come to the electronic classrooms to work on materials or try software.

Other Classrooms

Many universities have been experimenting with electronic classrooms and lecture halls, language laboratories, and distance learning environments. Hiltz (1994) pioneered the use and research of virtual electronic classrooms supported by a computer conferencing system. Her focus is on asynchronous usage in a distance learning environment; her extensive survey, interview, and data collection methods are a model for all researchers concerned with electronic classrooms.

The University of Arizona in Tucson has an electronic classroom equipped with 29 student workstations and three workstations for the faculty. The workstations are IBM 486-based computers interconnected via a Novell local area network. The Arizona classroom is furnished with a wide array of audio/visual equipment, including three 10' diagonal high-resolution rear projection screens (Alavi, Yoo, & Vogel, 1997). Other electronic classroom projects include Northwestern University (Guo, 1995), the University of Notre Dame (Stuebing, 1994), the University of Delaware (Hofstetter, 1995), and Gallaudet University (Bruce, Peyton & Batson, 1993).

COURSES TAUGHT IN THE ELECTRONIC CLASSROOMS

Summary of use

A total of 264 courses (Table 1) [a current list is maintained at http://www.inform.umd.edu /TT/Schedules/Classes.html] have been taught by 74 faculty representing 26 different departments over their first seven years (fall 1991–fall 1997). In spring 1998, 23 faculty representing 14 different departments were scheduled to teach 30 courses in the electronic classrooms. A total of 7,514 students have enrolled in classes taught in the electronic classrooms (fall 1991–fall 1997). Average class size was 28 students.

Faculty

The 74 faculty and graduate students who taught in the electronic classrooms from fall 1991 through fall 1997, included 16 nontenured faculty, 31 tenured faculty, 9 graduate teaching assistants, 8 staff, and 10 instructors. They represent the following 26 academic units on campus:

American Studies Anthropology Art History

Arts & Humanities Behavioral and Social Sciences **Business & Management** Chinese **Civil Engineering Computer Science** Curriculum and Instruction (Education) English French Government & Politics History Honors Human Development (Education) **Journalism** Library and Information Services Maryland English Institute Mathematics Physics Psychology Spanish Speech Communication Telecommunications Urban Studies and Planning

The initial set of faculty who taught in the classrooms were very experienced computer users. Over the years, a mix of experienced and novice computer users have taught in the electronic classrooms.

It is also interesting to reflect on those who have not used these electronic classrooms. A majority of those faculty who do use the teaching/learning theaters come from the Colleges of Arts & Humanities, Behavioral & Social Sciences, and Business. In spite of our publicity, there are still many faculty who don't know about the electronic classrooms or believe that such facilities are meant for software and computing-oriented courses. However, computer science faculty have been limited users, wrongly believing that it would take substantial effort to prepare programs. Resistance to innovation is an old theme, and many faculty continue to be skeptical or negatively predisposed to electronic classrooms.

Table 1 🗌 Courses Taught in the Teaching/Learning Theaters

American Studies American Media Cultures*	Survey of Business Information Systems and Technology**
Cultural Themes in America: American	Systems Analysis and Design**
Cyberculture**	Chinese
Diversity in American Culture* Electronic Communication and American Culture*	Chinese Poetry into English*
Growing up in America**	Civil Engineering
Material Aspects of American Life*	Decision Support Systems**
Seminar in American Studies**	Operations Analysis for Construction**
Anthropology	Computer Science
Film Images of Native Americans**	Computer Science I*
Quantitative Approach to Applied Anthropology**	Database Design** Human Factors in Computer and Information
Art History	Human Factors in Computer and Information Systems**
American Art to 1876**	Information Visualization***
American Landscapes**	Introduction to Programming*
Art History and the New Technologies: Research,	Curriculum and Instruction (Education)
Teaching, and Communication** Byzantine Art and Archaeology**	Computers for Teachers**
	Teaching with Computers**
Arts & Humanities Arts, Humanities, and Literatures in Early Modern	English
Europe: Portraits and Portrayals - Media, Uses	Critical Methods**
and Performances**	Selected Topics in English and American
Arts, Humanities, and Literatures in Nineteenth	Literature** Selected Tenics: The Computer and the Text:
and Twentieth Century Europe: The Idea of the	Selected Topics: The Computer and the Text: Multimedia as Critical Expression**
Modern**	The Computer & The Text: Hypermedia as Critical
Arts, Humanities and Literatures in Seventeenth- and Eighteenth Century Europe: The Identity of	Expression**
the Artist**	Written Text, Visual Text**
Cross-Cultural Perspectives on Quality**	French
Behavioral and Social Sciences	Composition and Style**
Competing Globally on Quality**	French Composition**
Cross Cultural Differences**	Government and Politics
The Role of the Media in the American Political	Conflict and Peace Analysis**
Process**	Introduction to International Negotiations*
Business & Management	History
Accounting Systems** Accounting Information Systems**	Introduction to Quantitative Techniques for Historical Analysis***
Business Computer Application Programming**	The Evolution of American Business,
Business Problem Solving Using Computers***	1825–present**
Business Statistics*	Quantitative Approaches to 19th Century
Business Telecommunication**	U.S. Social History***
Decision Modeling and Analysis***	Honors
Human Resource Management***	American Suburbia*
Information Systems Analysis and Design II*** Information Technology and Corporate	Honors Seminar: Technology and Decision Making
Transformation***	in the 21st Century*
Introduction to Business Information Systems**	Honors Seminar: The Information Age** Switched on Minds: Cognitive Issues in
Introduction to Design and Quality*	HyperSpace*
Management Information Systems***	Human Development (Education)
Marketing Research Methods***	Human Development and Societal Institutions*
Methods of Measuring Quality* Problems and Applications in Human Resource	Synthesis of Human Development Concepts***
Management***	Journalism
Resampling Sections*	Research Methods in Mass Communication:
Seminar in Decision Support Systems**	Computer-Assisted Journalism***
Special Topics: Accounting Information Systems***	Library and Information Services
Special Topics in Business and Management:	Building the Human-Computer Interface***
Electronic Commerce*** Special Tonics in Business and Management	Computers and Archival Administration***
Special Topics in Business and Management: Management of Telecommunications Networks***	Information Technology***
Strategic Information Systems***	Instructional Development Roles for Library Media Specialists***
0	Media Specialists***

Table 1 \square (cont'd.)

Mathematics Calculus I* Euclidean and Non-Euclidean Geometries** Selected Topics in Analysis: Computer Experiments in Chaotic Dynamics*** Maryland English Institute Academic Writing and Reading*** Advanced English as a Foreign Language*** Advanced Oral Communications Skills***	Experimental Psychology: Cognitive Processes* Information Technology and Instruction*** Quantitative Methods*** Seminar in Human Performance: The Human/Computer Interface*** Statistical Methods in Psychology* Theory and Decision of Choice*** Thinking and Problem Solving** Spanish Commercial Spanish I** Commercial Spanish I** Speech Communication Negotiation and Conflict Management** Telecommunications Telecommunication Marketing and Management*** Urban Studies and Planning Introduction to Computer-Aided Design &			
Experiments in Chaotic Dynamics*** Maryland English Institute Academic Writing and Reading*** Advanced English as a Foreign Language***				
	Computer Graphics** Planning Housing Environments for an Aging Society**			

* Lower Division Undergraduate ** Upper Division Undergraduate *** Graduate)

USE OF THE ELECTRONIC CLASSROOMS

Patterns of Teaching/Learning

As faculty have evolved their teaching styles in the electronic classrooms, we recognized four emerging patterns of teaching/learning:

- 1. enhanced lecture style plus discussion
- 2. active individual learning and reporting
- 3. small-group collaborative learning and reporting, and
- 4. entire-class collaborative learning.

These patterns were gathered from instructor comments, and then used to describe courses in our internal symposia and papers. Feedback from instructors and administrators gave us confidence that this was an adequate and useful list. The enhanced lecture style can be a faculty presentation enhanced by technology (for example Microsoft PowerPoint slides or an instructorcontrolled animation) with discussion (questions or feedback from the students). By contrast, active individual learning and reporting involves student-initiated participation. Individual students use a piece of software to create their own materials. With the technology available in the electronic classrooms, each student's work can then be shared with the rest of the class.

During small-group collaborative learning and reporting, groups of 2–5 students solve a problem collaboratively or create a work product. As with active individual learning, the group's product can be shared with the rest of the class. Entire-class collaborative learning is possible with certain software that allows the teacher to engage the whole class in an exercise based on brainstorming and teamwork.

Examples of the enhanced lecture style range from using a word processor to using a presentation software package. Several faculty who were novice computer users chose to lecture in a presentation-only style using a word processor. As these faculty became more comfortable with the technology, they provided their lecture notes to the students electronically. A professor teaching Chinese poetry started in a presentation-

only style but soon moved to a presentationwith-discussion style. He used PowerPoint for his presentations in each class, going through 50-60 slides each period. PowerPoint provided him the capability to use color to emphasize different aspects of poems and to show different translations side-by-side. The instructor provided the same slides to his students to follow during class and for review outside of class. As this instructor became more familiar with the technology, he added discussion to his lecture, integrating the use of the One Minute Paper tool to provide feedback to him on students' comprehension. In the past, he asked for verbal feedback, but he reported that only a few students would respond, while most sat with blank stares. In the electronic classroom, every student would compose a response, creating a much more active learning environment. The instructor could much more accurately gauge student comprehension across the class.

With a computer at every desk, students have access to a suite of software for creating their own interpretations of the material being discussed. The LINK box provides the capability to share these interpretations with the entire class for discussion. These abilities fostered the emergence of the active individual learning and reporting style. Instructors from the Maryland English Institute-which teaches courses in English as a Second Language (ESL), used this style frequently in class. A typical exercise consisted of showing a clip from a video tape or showing a picture on the electronic overhead and asking the students to write a paragraph in a word processor describing what they saw. The instructor used the LINK box to share what each student wrote anonymously with the class and to discuss grammar and writing style. This allowed students to learn from each other's creative leaps and mistakes.

This active learning with reporting pattern was also successful in the other courses. Similar to what was done in the ESL exercise with grammar and writing, a business instructor asked students to revise a business letter, which was then shared with the class for discussion. Sciences and engineering faculty would have students use software specific to their disciplines to create products in response to a problem. These products were then shared with the class for

products were then shared with the class for peer critiquing. For example, Visual Basic was used to create novel user interfaces that were critiqued for layout, color, terminology, and completeness.

Small-group collaborative learning and reporting were enabled through the use of software such as MultiChat. In a computer science course, in-class group programming was made possible by the use of the network in the electronic classroom. The professor composed a 20line main program that invoked three procedures. The students then worked in small groups to generate versions of the procedures, which were examined by the instructor using the LINK box. The instructor was able to copy the version he liked best, make a few slight changes, and then copy it into his main program on his machine. The program was compiled, and it ran on the first try. The instructor commented that "while he was enthusiastic, his students seemed to think that this was the natural way to do things."

Case-study exercises in business courses provide another example of small-group collaborative learning. Groups of 5–6 students were assigned business-oriented roles and given individual case studies to analyze. VisionQuest was used to support these exercises, enabling the group members to propose solutions based on their role. Then the solutions were refined, rated, and ranked before each group shared its decision with the entire class for discussion.

The collaborative software available in the electronic classrooms, especially VisionQuest and GroupSystems, has allowed for entire-class collaborative learning. VisionQuest's "brainwriting" and "comment cards" tools were used successfully in many classes. A business school professor frequently starts her classes by having students use the brainwriting tool to identify concepts and issues from the assigned readings that, in their view, need further discussion or clarification in the classroom. Once the issues are identified, she asks each student to pick the two or three issues that are central to understanding the topic. She then focuses her lecture and class discussion on the issues most frequently picked by the class as well as on those that, in her judgment, are necessary to complete

and enhance student comprehension. This process of issue identification and prioritization takes about 10 minutes. In a similar manner, a Spanish professor used VisionQuest to have students list troubling vocabulary words and then elicit feedback about how troubling the words were by asking the entire class to rank them electronically. Students seem to like knowing how well or poorly their classmates are doing. As another means of beginning the class discussion, a speech communication professor asked students to list metaphors for the concept of conflict in VisionQuest which she then used as illustrations during the class.

A Spanish instructor used MultiChat to foster a combination of small-group collaborative learning and a form of entire-class collaborative learning. Groups of students had been assigned countries in South America to study throughout the semester. At the end of the semester, they used the MultiChat program to support a United Nations trade negotiation exercise: a UN room was set up and each country had its own chat rooms. Students could chat with the students in their group, make decisions on negotiation trade-offs, and then go to the UN room (where the entire class participated) to negotiate with the other countries.

Empirical Assessments

Empirical analyses of courses taught in the teaching/learning theaters are limited and exploratory. However, many faculty are eager to understand how the teaching/learning theaters affect their courses and they are eager to improve their teaching methods. Although such studies fall outside the approach taken in rigorous studies of instructional design, they are helpful to faculty and they provide provocative insights into uses of electronic classrooms.

One exploratory study involved a semesterlong graduate business (MBA) course on management information systems (MIS) (Alavi & Yoo, 1995). The 20 students met once a week in the electronic classroom for 2 hr 40 min. Prior to each class, the instructor used the note-taking tool to create and distribute an electronic version of her lecture notes to the students. During the class, students were able to retrieve and annotate the instructor's lecture notes on their personal workstations. Students were then able to save the annotated notes on their private disk space for future reference. The classroom evaluation tools were used regularly throughout the semester to obtain anonymous student feedback on the classroom for the purpose of continuously improving the course content and delivery mechanism. VisionQuest software was frequently used by the class for brainstorming, evaluating alternatives, and collaboratively analyzing business cases.

At the conclusion of the course, the students were asked to respond to a questionnaire consisting of 25 structured items and 2 open-ended questions. The results indicated that the students rated their learning effectiveness in the electronic classroom significantly higher (significant at .05 level) than in the traditional classroom on all the items. Furthermore, the students were highly satisfied with their experience in the electronic classroom, indicating that they would take another course there. They reported that the computer activities in the classroom were well planned, well organized and enjoyable.

The students identified electronic note taking as the most popular feature. They responded favorably to the room's allowance for interactivity, idea sharing, brainwriting, and multimedia. Students also appreciated the computer/technology taking care of such mechanical aspects as saving notes and displaying the syllabus.

Alavi (1994) conducted another study that compared the electronic classroom and a traditional classroom according to the learning outcomes and student evaluation of the learning process. The study involved 127 graduate business students, 79 of whom attended class in the electronic classroom (two classes) and 48 of whom attended class in a traditional classroom setting. All three classes were taught by the same instructor. The course met once a week for a period of 2 hr 40 min. The instructor followed an identical set of classroom protocols and procedures in each of the three classes. The primary difference between the courses was the use of VisionQuest in the electronic classroom to support student interactions during the collaborative learning group exercises.

A postcourse questionnaire with 28 items

C Variables	Verbal Collaborative Learning Process Mean (SD)	Computer- Mediated Collaborative Learning Mean (SD)	Perceived Skill Development	Self- Reported Learning	Learning Interest	Class Evaluation	Group Case Evaluation	Expected Grade
Perceive Skill Develop- ment	(.70)	3.59 (.61)	(.91)	.55	.42	.41	01	14
Self- Reported Learning		3.85 (.62)	.59	(.83)	.40	.32	08	12
Learning Interest	; 2.86 (.82)	3.25 (.79)	.64	.40	(.72)	.14	.01	21
Class Evaluatio	2.94 on (.65)	3.35 (.78)	.56	.71	.37	(.77)	.02	.00
Group Case Evaluatio	3.02 (1.03) on	3.42 (.85)	.51	.23	.49	.27	(.87)	10
Expected Grade	l 1.32 (1.47)	1.42 (.50)	04	02	02	.26	06	

Table 2 Means, Standard Deviations, Correlations, and Reliabilities for Study Variables, Separated by Experimental Condition (1 = worst, 4 = best)

Note: Correlations above the diagonal are for students in the Teaching/Learning Theater exposed to the computer-mediated collaborative learning; those below the diagonal are for students in the traditional classroom exposed to verbal collaborative learning. Alpha reliabilities are presented on the diagonal.

was used to measure students' perceptions of their learning and classroom experience. Fivepoint Likert-type scales were used to measure all items. The learning and evaluation items were subjected to separate principal component analysis, followed by varimax rotations. Results indicated the presence of five factors (70.9% variance explained) for the learning items and three factors (67.1% variance explained) for the evaluation items. Means, standard deviations, and correlations of the five coherent scales with acceptable alpha reliabilities (3 from learning and 2 from evaluation) are presented separately by experimental condition in Table 2. Alpha reliability coefficients for each scale are provided in the diagonal. Means, standard deviations, and intercorrelations with other scales for the expected grade measure are also presented in Table 2.

The findings of the study indicated that technology-mediated collaborative learning in the electronic classroom can lead to statistically significantly higher levels of perceived skill development, self-reported learning, and evaluation of classroom experience in comparison to collaborative learning in a traditional classroom. Furthermore, the final test scores of the group of students who were in the electronic classroom were statistically significantly higher (electronic classroom M = 88.23, traditional classroom M = 83.97, t(125) = -3.92, p < .001) than those of the other group of students who were in the traditional classroom.

Other exploratory assessments of electronic classroom effectiveness looked at the dynamics of the classroom lecture environment to determine ways in which multimedia can assist in the learning process and make education a more active and engaging pursuit (Alonso, 1995). In an experiment on learning statistical concepts, the instructor varied the form of control (learner-controlled versus instructor-controlled materials during the lecture) and the forms of interaction (passive/simple versus active/complex interaction). Although scores on a quiz indicated that subjects in the learner-controlled, complex-interaction group performed relatively well, they did not do significantly better than students in the other conditions. However, students in this group thought that the features of student control and interaction were very important and did enhance their learning.

Borkowski (1997) conducted a case study to describe what happens in a technology-rich classroom (IBM-TQ Teaching/Learning Theater) in the spring 1997 semester. Data were collected through participant observation, with the observer taking on the role of an active participant serving as an observer, technical support person, and, for one class, teacher. All classes were videotaped except for exam days. The videotapes were transcribed wherever possible.

The 28 students in the class completed a preliminary questionnaire that was used to gather demographic information, technology experience, and initial reactions to being in a technology-rich classroom. A final survey was given at the end of the semester to determine if the students' attitudes had changed over the semester in regard to the advantages or disadvantages of being in a technology-rich classroom. In addition, a mail reflector with only the students' and observer's e-mail addresses was used during the semester to share student reactions/reflections on activities that occurred in class.

The student feedback from the surveys provided some insight into what needs to be taken into consideration when teaching a course in a technology-rich environment. Although the majority of students offered a very positive response in the preliminary survey to the question of anticipated advantages, the majority also anticipated disadvantages including issues of time (teaching time interrupted to address technology issues) and frustrations with having to learn technology. Students' expectations need to be addressed by informing them that the course they are enrolled in is going to be held in a technology-rich environment. In this study, not informing the students of this may have provoked some apprehension in those students who were not technology literate. We also had expected that the students would possess technology literacy skills, which was not the case.

This may explain many of the students' comments from the final survey with regard to the issue of the computers being a challenge to learn and that the students thought that the technology took away from learning the subject material.

One interesting observation is that the changes in the level of engagement of the students increased when technology was used to support an activity. Based on a review of the videotapes, the participation inherent in a technology-based activity appears to stimulate more student participation in the face-to-face discussions that follow. This is contrary to some findings in computer-mediated communication (CMC) research, which showed no increase in face-to-face discussions after CMC use (Kern, 1995; Ruberg, Moore, & Taylor, 1996). Further research is required to understand how the combination of technology-based activities with verbal face-to-face activities available in the teaching/learning theaters results in higher interaction levels and participation from all students during face-to-face discussions that follow technology-based activities.

Surveys of Faculty

Initially, the majority of faculty feedback was gathered through informal discussions held at the end of each semester. Later, a more formal questionnaire was developed and refined as the number of teaching/learning theaters increased.

From the spring semester of 1995 through the fall semester of 1996, faculty were e-mailed surveys with 13 open-ended questions asking about what was successful and what was not. The survey probed for troubling aspects of class preparation as well as insights to teaching/learning opportunities.

Responding to these surveys was not mandatory. Response rate averaged 36% for the surveys collected from spring 1995 through fall 1996. Surveys submitted were forwarded to the Teaching/Learning Theaters Steering Committee for review. Starting with the spring 1997 semester, the format for faculty feedback was changed from an e-mailed questionnaire to a request for one-page self-reflections on the semester. Faculty were asked to include a brief response to the following questions:

- What did you hope would happen in terms of enhanced student learning in your course?
- How did it go? Re: your goals/hopes.
- What were the strengths and weaknesses of your teaching experience in the theater?

The results presented in the following two sections are comments that represent certain themes that emerged from examining the answers.

Results of Faculty Surveys: Positive Aspects

Faculty reported that the level of engagement among students was very high. Allowing students to see each other's work seemed to lead to a better expression of ideas among them. The technology seemed to capture students' imaginations and serve as a motivating force (Norman & Carter, 1994).

The sharing of student work was reported by the majority of faculty as a "successful" activity. A psychology professor found that when students typed their responses rather than spoke them, their answers were better thought out and articulated. A computer science professor also commented that the quality of student work had improved. Faculty from all disciplines liked the ability to have students look at each other's work. Some found the ability for the instructor to take control over students' work when necessary to be helpful in instruction. An English professor commented that being able to integrate media is "great": going from video to network to audio to oral to white board allowed the instructor to vary presentation mode according to content considerations and student needs.

Feedback from a mathematics professor who taught a computer graphics course noted that the network of computers, which is integrated with an array of audio/visual equipment, made teaching "easier and fun." He thought that the room was designed in such a way that the students and the instructor felt good to be in it. He claimed an attendance close to 100%. The instructor would come 30 minutes before class to play a VCR or laser disc with interesting computer graphics. Soon, students started coming to class early to watch the movies, play with the computers, and discuss the assigned projects among themselves.

Several of the government and politics faculty noted that familiarizing students with using the software happened fairly quickly. The LINK box enabled instructors to share student examples of what to do or not to do. Also, the teaching assistants could monitor the students from the front of the room electronically.

All the faculty agreed that additional time is required to prepare to teach in the electronic classrooms, but that it is well worth the effort. One education professor commented that it is "well worthwhile in terms of greater learning efficiency in the theater." For those who have used the electronic classrooms several semesters in a row, preparing for class has become less demanding.

An education professor found that using VisionQuest and WordPerfect along with the LINK box was most successful when there was a clear assignment for students to prepare in advance and when the task was complex enough to allow creativity but not so complex that brainstorming lists were too long or had too much to be displayed and read. Especially successful were her exercises on choosing a daycare center, applying research results, and discussing gender roles. She also used the interactive capabilities to construct the study list for the final examination and got into the habit of putting lecture outlines on disk, loading them, and displaying them for the students.

Results of Faculty Surveys: Negative aspects

During the first several years of use, most of the feedback on the AT&T Teaching/Learning Theater related to physical setup of the room. For example, it was noted that certain colors of whiteboard markers were not visible from the back of the room (red and yellow in particular). A common comment was that the large instructor's console restricted movement. In the IBM-TQ Teaching/Learning Theater, which was built two years later, the instructor's console was designed to be smaller. Lighting was, and still is, a problem: if it was dark enough to see the projection screens, it was too dark to see the whiteboard. There were complaints about the performance speed of some programs running in the IBM-TQ Teaching/Learning Theater; upgraded machines have reduced this problem.

With all the technology in the electronic classrooms, it is a challenge for the support staff to keep the equipment running smoothly. A government and politics professor cautioned, "be careful technology doesn't become the focus." Too many technical problems can disrupt a class. In addition, many of the faculty noted that they prepared backup lesson plans in case the technology did not work.

There were complaints about the poor resolution of the electronic overhead device, which has been replaced with a better unit. A professor who has taught in the electronic classrooms for several semesters commented that the touchscreen control panel for the media and lighting had enough complexity to make it unsettling even to long-term users. Several of the math professors complained that there was not enough whiteboard space. Faculty in nontechnical disciplines had to grapple with the issue of how much class time to dedicate to learning the software in the electronic classrooms.

During the first couple of years that the teaching/learning theaters were open, access to files from outside the electronic classrooms was a problem. The process of attaching to the appropriate file server took too many steps and students experienced problems accessing their information. When the AT&T Teaching/Learning Theater opened in fall of 1991, floppy disks with the appropriate files on them were given to students to use to log in, thereby providing the correct access setup for them. This introduced many problems with wrong files being copied onto the floppies (different floppies for each course), floppies not working, and so forth. This process has been streamlined through the development of a software program that takes care all the necessary steps once users enter their log-in identification and password. Current problems with accessing files remotely relate to the complexity of having several Windows platforms available (Windows 3.11, Windows 95, and

Trying to give a traditional lecture in the electronic classroom proved to be unsuccessful for one math professor. He did not try to alter his traditional classroom routine. When he tried to use the electronic overhead and whiteboard combination for lectures, followed by class exercises on the computer, he failed because of the lack of whiteboard space and the low resolution of the electronic overhead. In this case, the instructor thought that lecturing in a traditional classroom was better than in the electronic classroom.

Student Feedback

During the first several years of use, feedback from students was gathered informally through the use of VisionQuest software. A formal questionnaire, Questionnaire for User Interaction Satisfaction (QUIS), has also been used to gather students' feedback on the electronic classrooms. Results from the QUIS showed that in general, students have rated their learning experiences in the electronic classrooms consistently higher than their learning experiences in traditional classrooms. Students reported that they learned more, the class was more interesting, and that they were more motivated. They also thought they had a greater opportunity to be heard by the instructor and that they heard more from their classmates (Norman, 1992).

Written comments from students on the QUIS also provided insight into the advantages and disadvantages of the electronic classrooms. Students liked having hands-on experience with the software, and they liked the multimedia capabilities of the electronic classrooms. As noted above, students reported they had better class discussions/participation. Many commented that the rooms were comfortable. They thought that the big projection screens in the room were helpful. Written comments that the class was more interesting correlated with the results from the QUIS rating section.

Disadvantages that students cited were centered more on the comfort of the room than on educational or process issues. Many said there was not enough desk space. Inexperienced users needed a better introduction to the technology. Some students said that the computers were not used fully enough and some did not like the fact that they had to share a computer.

Starting with the fall semester of 1995, the student questionnaires were changed from the Likert-type scale questions contained in the QUIS to several open-ended questions that explored successful and unsuccessful activities.

The themes that emerged from these results were very similar to the results of the QUIS in relation to successful activities. Activities such as hands-on learning and group discussions were common themes from classes. In addition, students liked having access to information (i.e., instructor notes, images, or course information). When examining the unsuccessful activities mentioned by students, the focus changed from the comfort of the room as was mentioned in the QUIS results to the process of teaching and learning. Students listed "plain" lectures as being unsuccessful and complained that the instructor was "capturing" their screens for too long (the LINK box allows instructors to stop student activities by sending the instructor display to every student machine). Students also thought the technology was "taking away time" from the class. Students who found it was harder to learn the subject matter cited the struggle between spending time learning the technology versus spending time learning the course content.

LESSONS LEARNED

There were many lessons learned about the electronic classrooms, from physical setup to technical support, to teaching and learning. The creation and use of these electronic classrooms have gained adminstration and faculty support so that additional electronic classrooms are being built. Instructional technology has become a major campus focus partially due to the success of these electronic classrooms.

Our key insight is the identification of the emerging patterns of teaching/learning:

- enhanced lecture style plus discussion
- active individual learning and reporting
- small-group collaborative learning and reporting, and
- entire-class collaborative learning.

These patterns have been helpful in describing the electronic classrooms to new faculty, and have given us language for discussing our classes.

Having a high level of support appears to be the key to the successful use of the teaching/learning theaters (Yu & Gilbert, 1992), but this support has a high operating cost. The costs of building these types of rooms has decreased-it cost approximately \$466,000 to build the AT&T Teaching/Learning Theater in 1991; \$350,000 to build the IBM-TO Teaching/Learning Theater in 1993; \$150,000 to build the AITS Teaching/Learning Theater in 1996. The current staffing for support includes 2 fulltime staff plus 14 part-time undergraduate and graduate students. Distributing total costs over the weekly usage of 60 hours per classroom, yields approximately \$75/hr to support activities in these three electronic classrooms.

As was mentioned previously, the design of the instructor's desk was too large in the AT&T Teaching/Learning Theater. The subsequent instructors' desks were designed to be smaller. Lighting has usually been problematic in rooms that combine computers and projection capability. In the AT&T Teaching/Learning Theater, the staff went overboard in designing the lighting zones; there are eight separately controllable zones. Although presets were provided, the touch-screen controls were complex. The IBM-TQ Teaching/Learning Theater design has three lighting zones and a clearer interface to the controls. The setup of the desks in a U-shaped configuration is recommended over rows because it fosters better face-to-face discussions.

Electronic classrooms shift the role of the instructor from "sage on the stage" to "guide on the side." Faculty members not only can present information to the students; they also can devote more time to working with students on interpreting, integrating, and structuring masses of information generated or accessed in digital form. Sense-making and asking the right questions in information-intensive, technologymediated environments are extremely important to promote comprehension, critical thinking, and learning. In addition, using technology in the classroom seems to empower and engage the students in their own learning (Alavi et al., 1995). Technology can play the role of equalizer by providing alternative and parallel channels for students to participate in classroom discussions and provide feedback to each other and to the faculty. This equalizer role is particularly welcomed by students who shy away from speaking up in the classroom but who eagerly share their comments in electronic—and anonymous—form.

Faculty must be willing to change the way they teach to take advantage of the interactive environment available in the electronic classrooms. The few faculty who tried to give their usual lecture with overheads and the whiteboard and then used the room as a computer lab for exercises were not successful.

At this time, students still arrive on campus with varying levels of computer expertise. Faculty need to consider dedicating some time during the initial classes for providing computer orientation for many students. We anticipate that this will become less of a problem.

Credit is due to the University administration for supporting the creation of these electronic classrooms before any proof of success was available. Over the past seven years, the successes of these facilities have argued strongly for the value of such resources for the faculty. Future plans include an electronic classroom in a newly completed building for the College of Agriculture and an electronic classroom for the College of Behavioral and Social Sciences.

CONCLUDING REMARKS

Our electronic classrooms and the new patterns of teaching/learning have reshaped educational processes for many faculty and students at the University of Maryland. Most early-adopting faculty are eager repeat users and there is a steadily growing community of faculty users. Other electronic technologies such as e-mail and Web usage are spreading rapidly within electronic classroom courses and beyond.

Electronic classrooms seem likely to become more common across our campus and at other universities, even though the cost is high. The low cost and flexibility of e-mail and Web usage means these technologies are likely to become universal, but many faculty and students will probably seek out the special opportunities and intense learning experiences that are possible in electronic classrooms.

Ben Shneiderman is a professor with the Department of Computer Science, Human-Computer Interaction Laboratory, and Institute for Systems Research at the University of Maryland. His e-mail address is ben@cs.umd.edu.

Ellen Yu Borkowski is with Academic Information Technology Services at the University of Maryland.

Maryam Alavi is with the Robert H. Smith School of Business at the University of Maryland.

Kent Norman is an associate professor with the Department of Psychology at the University of Maryland, College Park.

REFERENCES

- Alavi, M. (1994). Computer-mediated collaborative learning: An empirical evaluation. *MIS Quarterly* 18(2) (June 1994), 159–174.
- Alavi, M., Wheeler, B.C., & Valacich, J.S. (1995). Using IT to reengineer business education: An exploratory investigation of collaborative telelearning. *MIS Quarterly* 19(3), 293–312.
- Alavi, M., & Yoo, Y. (1995). Education in the Information Age: The case of an Electronic Classroom. Supplemental Proceedings of the 28th Annual Hawaii International Conference on Systems Science, Advanced Tutorial on Electronic Support for Learning.
- Alavi, M., Yoo, Y., & Vogel, D.R. (1997). Using Information Technology to Add Value to management Education. Academy of Management Journal 40(5), 1310–1333.
- Allen, R.L., Bowen, J.T., Clabaugh, S., DeWitt, B.B., Francis, J., Kerstetter, J.P., & Rieck, D.A. (1996). *Classroom Design Manual* (3rd ed.), University of Maryland, College Park, MD.
- Alonso, D. (1995). Forms of control and interaction as determinants of lecture effectiveness in the electronic classroom. Unpublished masters thesis, University of Maryland, College Park, MD.
- Becker, H.J. (1994). How exemplary computer-using teachers differ from other teachers: Implications for realizing the potential of computers in schools. *Journal of Research on Computing in Education*, 26(3) (Spring 1994), 291–321.
- Borkowski, E.Y. (1997). Classroom interactions in a technology-rich classroom: a descriptive study of a course taught in a teaching theater. Unpublished masters seminar paper, University of Maryland, College Park, MD.
- Bruce, B., Peyton, J.K., & Batson, T. (Eds.) (1993). Network-Based Classrooms: Promises and Realities. New York: Cambridge University Press.
- Davidson, N., & Worsham, T. (1992). Enhancing Thinking Through Cooperative Learning. New York: Teach-

ers College Press.

- Edelson, D.C., Pea, R.D., & Gomez, L.M. (1996). The collaboratory notebook. *Communications of the ACM* 39(4), 32–33.
- Gilbert, S. (1996). Making the most of a slow revolution. Change: The Magazine of Higher Learning, 28(2) (March/April 1996), 10–23.
- Guo, G. (1995) NU Smart Classrooms at the Evanston Campus. http://www.nwu.edu/itg/smartclass/. Online. World Wide Web. 24 July 1995.
- Harasim, L., Hiltz, S.R., Teles, L., & Turoff, M. (1995). Learning Networks: A Field Guide to Teaching and Learning Online. Cambridge, MA: MIT Press.
- Hiltz, S.R. (1994). The Virtual Classroom: Learning without Limits via Computer Networks. Norwood, NJ: Ablex Publishing Corp.
- Hofstetter, F.T. (1995). *Multimedia Literacy*. New York: McGraw-Hill.
- Jacoby, B., & Associates (1996). Service-Learning in Higher Education. San Francisco, CA: Jossey-Bass Publishers.
- Jonassen, D.H., Campbell, J.P., & Davidson, M.E. (1994). Learning with media: Restructuring the debate, Educational Technology Research and Development 42(2), 31-39.
- Kern, R.G. (1995). Restructuring classroom interaction with networked computers: Effects on quantity and characteristics of language production. *The Modern Language Journal* 79, 457–476.
- Laurillard, D. (1993). Rethinking University Teaching: A Framework for the Effective Use of Educational Technology. London and New York: Routledge.
- National Academy of Sciences/National Research Council (1996). Report on National Science Education Standards. Washington, DC.
- Neal, L. (1997). Using multiple technologies for distance learning. In M.J. Smith, G. Salvendy, and R.J. Koubek, (Eds.), Design of Computing Systems: Social and Ergonomic Considerations. Amsterdam: Elsevier.
- Noble, D. (1998). Technology in education: The fight for the future, *EDUCOM Review* 33(3) (May/June), 22-34.
- Norman, K.L. (1992). Defining and assessing usability in emerging systems: A Case Study of the Electronic Classroom. Proceedings of Usability Concepts and Procedures: Third Conference on Quality in Documentation, pp. 82–95, University of Waterloo.
- Norman, K.L. (1994a). HyperCourseware for interactive instruction in the electronic classroom. *Behavior Research Methods, Instruments & Computers*, 26, 255– 259.
- Norman, K.L. (1994b). Navigating the educational space with HyperCourseware. *Hypermedia.*, *6*, 35–60.
- Norman, K.L. (1997). Teaching in the Switched On Classroom: An Introduction to Electronic Education and HyperCourseware:

http://lap.umd.edu/SOC/ sochome.html, University of Maryland, College Park, MD.

- Norman, K.L., & Carter, L. (1994). An evaluation of the electronic classroom: The AT&T Teaching Theater at the University of Maryland. Interpersonal Computing and Technology: An Electronic Journal of the 21st Century, 2, 22–39. http://www.helsinki.fi/science/ optek/1994/n1/norman.txt
- President's Committee of Advisors on Science and Technology, Panel on Educational Technology (1997). Report to the President on the Use of Technology to Strengthen K-12 Education in the United States. Washington, DC.
- Ruberg, L.F., Moore, D.M., & Taylor, C.D. (1996). Student participation, interaction, and regulation in a computer-mediated communication environment: A qualitative study. *Journal of Educational Computing Research* 14(3), 243–268.
- Sebrechts, M.M., Silverman, B.G., Boehm-Davis, D.A., & Norman, K.L. (1995). Establishing an electronic collaborative learning environment in a university consortium: The CIRCLE project. *Computers in Education* 25, 215–225.
- Shneiderman, B. (1993a). Education by Engagement and Construction: Experiences in the AT&T Teaching Theater. Keynote for ED-MEDIA 93, Orlando, FL.
- Shneiderman, B. (1993b). Engagement and construction: Educational strategies for the post-TV era. Journal of Computers in Higher Education, 2(4), 106–116.
- Shneiderman, B. (1998a). Relate-Create-Donate: An educational philosophy for the cyber-generation, *Computers & Education* 31(1), 25–39.
- Shneiderman, B. (1998b). Designing the User Interface: Strategies for Effective Human-Computer Interaction (3rd ed.). Reading, MA: Addison-Wesley Publ. Co.
- Shneiderman, B., Alavi, M., Norman, K., & Borkowski, E.Y. (1995). Windows of opportunity in electronic classrooms. *Communications of the ACM 38*(11) (November 1995), 19–24.
- Slavin, R. (1990). Cooperative Learning: Theory, Research, and Practice. Englewood Cliffs, NJ: Prentice-Hall.
- Soloway, E., Jackson, S.L., Klein, J., Quintana, C., Reed, J., Spitulnik, J., Stratford, S.J., Studer, S., Jul, S., Eng, J., & Scala, N. (1996). Learning theory in practice: Case studies of learner-centered design. *Proceedings* of ACM CHI'96 Conference.. ACM, New York, 189– 196.
- Stuebing, S. (1994). Campus Classroom Connections. Newark, NJ: New Jersey Institute of Technology.
- Yu, E., & Gilbert, W. (1992). Supporting Faculty in a High-Tech Teaching Environment. Proceedings of ACM SIGUCCS User Services Conference XX: Learning from the Past, Stepping into the Future. ACM, New York, 271–276.