Design Psychology

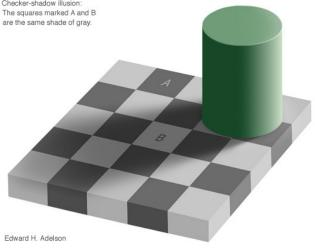
The Psychology of Everyday Things

Don Norman - POET

There are several basic cognitive principles to be aware of while designing interfaces:

- Affordances (Visibility helps this)
- Constraints
- Mappings
- Causality (providing quick Feedback helps this)
- Transfer effects
- Consistency / Cultural standards
- Mental Models / Conceptual Models
- Comfort (allowing for Undo helps this)

Understand How the Brain Works (I) Checker-shadow illusion: The squares marked A and B



Go ahead – print it out – cut out the "B" box and move it over the "A" box!

 $http://web.mit.edu/persci/people/adelson/checkershadow_illusion.html\\$

Understand How the Brain Works (II)

post hoc ergo propter hoc

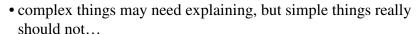
after this therefore because of this

Logical Fallacy known as "Coincidental Correlation"

Making things work: Visual Structure (I)

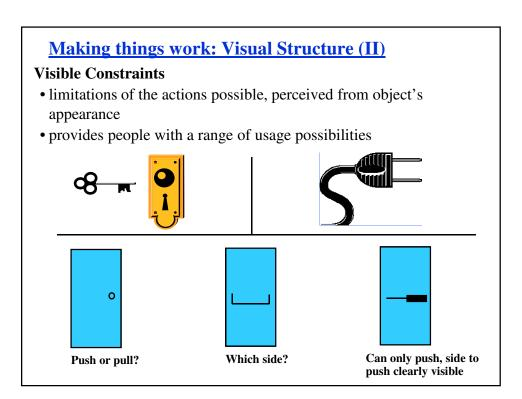
Visual Affordances

- the perceived and actual fundamental properties of the object that determine how it could possible be used
- appearance indicates how the object should be used
 - chair for sitting
 - table for placing things on
 - knobs for turning
 - slots for inserting things into
 - -buttons for pushing
 - -computers for ???



- when simple things need pictures, labels, instructions, then design has likely failed



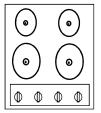


Making things work: Visual Structure (III)

Mappings

- the set of possible relations between objects
- the natural relationship between two things
 - eg control-display compatibility
 - visible mapping and mimic diagrams: stove and controls
 - cause and effect: steering wheel-turn right, car turns right

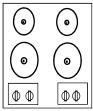
arbitrary



24 possibilities, requires: -visible labels

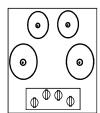
-memory

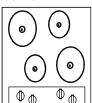
paired



2 possibilities per side so 4 total possibilities

full mapping





Making things work in context

These SEEM to have a very nice mapping? Why did I not like the design of this stove top?



HINT: It was an electric stove.

Evan Golub / Ben Bederson / Saul Greenberg

Making things work: Understandable action (I)

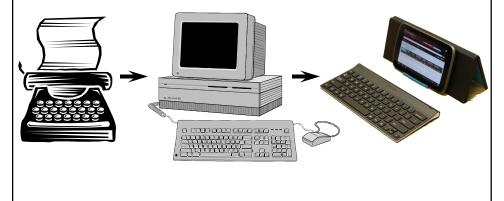
Causality


- the thing that happens right after an action is assumed by people to be caused by that action
- interpretation of "feedback"
- false causality
 - incorrect effect
 - starting up an unfamiliar application just as computer crashes
 - causes "superstitious" behaviors
 - invisible effect
 - command with no apparent result often re-entered repeatedly
 - e.g., mouse click to raise menu on unresponsive system

Making things work: Understandable action (II)

Transfer effects

- people transfer their learning/expectations of similar objects
- to the current objects
 - positive transfer: previous learning's also apply to new situation
 - negative transfer: previous learning's conflict with the new situation





Cultural Standards (I)

Populations learn idioms that work in a certain way

- red means danger
- green means safe

But idioms vary in different cultures!

- Light switches
 - America: down is off **BUT** Britain: down is on
- Faucets
 - America: anti-clockwise on **BUT** Britain: anti-clockwise off

Ignoring standards or 'standards' that change?

- -home handyman: light switches installed upside down
- calculators vs. phone number pads: which should computer keypads follow?

Difficulty of changing standards even if desired?

- Qwerty keyboard: designed to prevent jamming of keyboard
- Dvorak keyboard ('30s): provably faster to use

Cultural Standards (II)

Because a trashcan in Thailand may look like this:



might a Thai user be confused by the "trash can" in some operating systems?

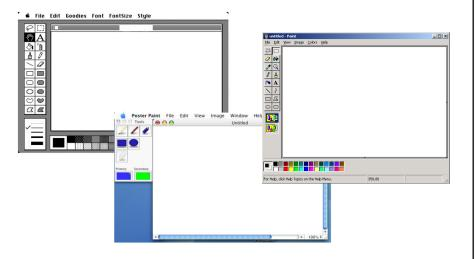




Years ago, Sun found their email icon problematic for some American urban dwellers who are unfamiliar with rural mail boxes.

<u>Cultural Standards (III)</u>

A Mac user might find a Windows system only somewhat familiar. A pre-OS X Mac user might find an OS X Mac system only somewhat familiar. Similar things might work in different ways...



Conceptual model

People have "mental models" of how things work

conceptual models built from:

- affordances
- causality
- constraints
- mapping
- positive transfer
- population stereotypes/cultural standards
- instructions
- interactions
- familiarity with similar devices (positive transfer)


models may be wrong, particularly if above attributes are misleading

models allows people to mentally simulate operation of device

From The Design of Everyday Things

What are your initial impressions of these items?





Comfort / Learning the Technology

People are often intimidated by technology

Users are often afraid of breaking the system or losing data

Given these two issues, how do people learn the technology? Examples:

- Support rapid, incremental, reversible actions
- Don't use dialogs to report <u>normalcy</u>
- If it's worth asking the user, it's worth the program remembering

Implemented through "Direct Manipulation", or at least "Undo"

Encourages experimentation, increases comfort

Example (I)

Good: Scissors

affordances:

holes for something to be inserted

constraints:

big hole for several fingers, small hole for thumb

mapping:

between holes and fingers suggested and constrained by appearance

positive transfer and cultural idioms learnt when young

constant mechanism

conceptual model:

implications clear of how the operating parts work



Example (II)

Bad: "Classic" digital watch

affordances:

several push buttons to push, but not clear what they will do



constraints and mapping unknown

no visible relation between buttons, possible actions and end result

transfer of training

little relation to analog watches

cultural idiom

somewhat standardized core controls and functions but still highly variable

conceptual model:

must be taught

Will the current wave of "smart watches" that is sure to come make this better or worse?

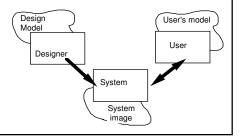
Two guidelines for design

1. Provide a good conceptual model

- allows user to predict the effects of our actions
- potential problem:
 - designer's conceptual model communicated to user through system image:

appearance, written instructions, system behavior through interaction, transfer, idioms and stereotypes

- if system image does not make model clear and consistent, user will develop wrong conceptual model



Two guidelines for design (continued)

2. Make things visible

Relations between user's intentions, required actions, and results are

- sensible
- non arbitrary
- meaningful

Visible affordances, mappings, and constraints

Use visible cultural idioms

Reminds person of what can be done and how to do it

Who do you design for?




The person of medium height is able to see the mirror.

The taller person must slouch.

The shorter person is out of luck.

WHAT WOULD YOU DO????

Who do you design for?



The person of medium height is easily able to walk through.

The taller person better slouch.

The shorter person is easily able to walk through.

WHAT WOULD YOU DO????

Who do you design for?

People are different – give options to customize if possible.

It is rarely possible to accommodate all people perfectly...

Design often a compromise

-Maybe your ceiling height is 8' but the tallest human is 8' 11"!

Rule of thumb:

Design should cater for at least 95% of audience (ie for 5th or 95th percentile)

- but means 5% of population may be (seriously!) compromised

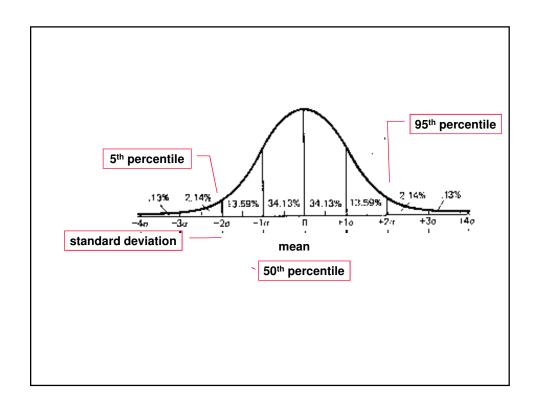
Designing *specifically* for the average is generally a mistake

- may exclude half the audience

Examples:

Cars and human height: headroom, seat size, safety Computers and visibility:

- font size, line thickness, color for color blind people?



Why design is hard (I)

Over the last century the number of things to control on a single device has increased dramatically

car "radio" could have AM, FM, pre-sets, station selection,
 CD, MP3 player, balance, fader, bass, treble, fast forward and reverse, etc. all while potentially driving at night or being a part of the same control panel as AC/fuel efficiency...

Displays are increasingly artificial

 various lights on a car dashboard to indicate problems don't look like the thing they represent and/or are very vague

Feedback is more complex, subtle, and less natural – is your alarm on and set correctly?

Errors increasing serious and/or costly

-airplane crashes, car crashes, losing days of work... eg: http://hcil.cs.umd.edu/trs/2004-12/2004-12.pdf

Why design is hard (II)

Marketplace pressures

Adding functionality (complexity) now seen as easy and cheap

- computers, cell phones, cameras, tablets, etc.

Samsung's MM-A800

Adding physical controls/feedback expensive

- physical buttons, LEDs, display resolution
- menus, descriptions, feedback consume screen real estate



Design often requires several iterations before success

- product might be pulled if not immediately successful (see HP)

People often consider cost and/or appearance and/or feature list over human factors design.

- user demands and expectations keep changing too

Design is an art - usability testing does not replace design!

Real or Fake? iPhone adapter for SLR lenses



Evan Golub / Ben Bederson / Saul Greenberg